Trusted Productivity

Wireless Connectivity

The T-series is integrated with Wi-Fi and Wi-Fi Direct, making it convenient to print right from smart devices from anywhere in the office. The Wi-Fi Direct function acts as an access point, allowing devices to connect directly to the printer without a router. Additionally, the T-series printers come equipped to allow direct wireless printing from any Apple devices through Apple AirPrint*, without the need for any additional drivers.

*Apple AirPrint is a trademark of Apple Inc.



Epson Cloud Solution PORT

Epson Cloud Solution PORT is a cloud-based solution for Epson end users. This software provides users with the status of the connected printer and alerts for troubleshooting if required. The Production Monitor allows users to visualise printer operational status, track usage and print job cost, conveniently from their PC or smart devices.



High Capacity 700ml Ink Cartridge

Next-generation UltraChrome XD2 pigment inks deliver durable, vibrant prints with brilliant color and crisp lines. Available in a larger 700ml cartridge size* for an uninterrupted printing with minimum downtime.



Consumables & Options					
Model	Size	Order Code	SC-T3435/SC-T5435	SC-T5430M	
Black Ink Cartridge	110ml	C13T41Q500	•	•	
Cyan Ink Cartridge	110ml	C13T41Q200	•	•	
Magenta Ink Cartridge	110ml	C13T41Q300	•	•	
Yellow Ink Cartridge	110ml	C13T41Q400	•	•	
Black Ink Cartridge	350ml	C13T41D500	•	•	
Cyan Ink Cartridge	350ml	C13T41D200	•	•	
Magenta Ink Cartridge	350ml	C13T41D300	•	•	
Yellow Ink Cartridge	350ml	C13T41D400	•	•	
Black Ink Cartridge	700ml	C13T41C500	•		
Cyan Ink Cartridge	700ml	C13T41C200	•		
Magenta Ink Cartridge	700ml	C13T41C300	•		
	E00 1	0407/40/00	_		

Options	SC-T3435	SC-T5435	SC-T5430M
Roll Feed Spinder (24") C12C933281	•		
Roll Feed Spinder (36") C12C933301		•	•
Others Maintenance Box Auto Cutter Spare Blade Borderless Replacement Pad Kit		C13T699700 C13S902007 C13S400064	

SPECIFICATIONS

Model Name	SC-T3435	SC-T5435	SC-T5430M			
Printer Width	24"	36"				
Print Technology	5 11 6 7555111					
Print Head	PrecisionCore TFP Printhea					
Nozzle Configuration	3,200 nozzles (800 nozzles :	x 4 channels x 1head)				
Maximum Resolution	2,400 x 1,200 dpi					
Minimum Ink Droplet Volume	4.0 pl					
Line Accuracy	±0.1% or ±0.26 mm					
Minimum Line Width	0.07 mm ^{*1} (0.02 mm ^{*2})					
Print Speed POP	24 sec (A1)	36 sec (A0)	-			
CAD (A1)	25 sec	22 sec	22 sec			
Ink System						
Ink Type	UltraChrome XD2 Pigment I					
Colours	Cyan, Magenta, Yellow, Bla	ck				
Paper Handling Maximum Roll Diameter / Weight	2/3" Core, Max. 170 mm/8k	g 2/3" Core, Max. 170 r	nm/12kg			
Paper Width	Roll: 254 mm to 610 mm	Roll: 254 mm to 914 r	nm			
	Cutsheet: 210 mm to 610 m	m Cutsheet: 210 mm to	914 mm			
Media Type	Inkjet Coated Paper, Tracing	g Paper, Plain Paper				
Side Margin	Roll Paper: 3 mm (Borderles	ss: 0 mm)				
	Cut Sheet: 3 mm (Top) / 20 mm (Bottom) / 3 mm (Left/Right) [Borderless: 3 mm (Top) / 20 mm (Bottom) / 0 mm (Left/Right)]					
Media Thickness	Roll: 0.08 mm to 0.3 mm / Cutsheet: 0.08 mm to 0.3 mm					
Borderless Print	Yes					
Connectivity						
Interface	USB 3.0, Ethernet (100BASE-TX /1000BASE-T), Wi-Fi (IEEE802.11b/g/n)					
Wi-Fi Direct	Wi-Fi Direct (Simple AP)					
USB Direct	Yes					
Control Panel	4.3" Touch Screen					
Printer Languages	ESC/P raster HP-GL/2, HP RTL *3					
Scanner Integration	Document Scanner Epson WorkForce DS-530, DS	S-6500, DS-60000	Built-In Scanner Sensor: CIS with RGB Filters Light Source: Dual LED			
	Business Inkjet Printers WF-R8591, WF-C869R, WF-C WF-C17590, WF-C20590, WF WF-C21000, WF-M20590	Optical Resolution: 600dpi Scan Speed (200dpi): 4.5 ips (Colour) / 7.5 ips (Mor Maximum Scan Length: 30.5 i				
			Copy Scaling: 25 to 400% Maximum Copies: 99 Media			
			Thickness: 0.8 mm			
Memory	1GB		1 GB + 8GB *4			
Software Information	W. 1 VD 0D0 1 1 /	"	0 0000 / 0000 / 0010 /			
Supported OS	Windows XP SP3 or later / Vista / 7 / 8 / 8.1 / 10, Windows Server 2003 / 2008 / 2012 / 2016 / 2019, Mac OS X 10.6.8 or later					
Printer Management Tools	Epson Edge Dashboard, LFP Accounting Tool, Epson Device Admin, Epson Cloud Solution PORT					
Electrical Specifications Rated Voltage / Frequency / Current	AC 100-240V, 50/60Hz, 2.8	A				
Power Consumption	Operating: Approx. 34W	Operating: Approx. 38W	Operating: Approx. 38W			
	Ready: Approx. 13W Sleep: Approx. 1.3W Power Off: Approx. 0.25W	Ready: Approx. 13W Sleep: Approx. 1.3W	Ready: Approx. 13W Sleep: Approx. 1.6W			
Environmental Conditions Temperature	Operating: 10°C - 35°C, Sto	Power Off: Approx. 0.25W	Power Off: Approx. 0.25W			
Humidity	Operating: 20 - 80% (No Co		5% (No Condensation)			
Sound Pressure	Operating: Approx. 49dB(A) Sleep: Approx. 32dB(A)	Operating: Approx. 50dB(A Sleep: Approx. 32dB(A)				
Sound Power	Operating: Approx. 7.5B(A)					
Printer Dimensions and Weight (Withou	ut Ink)					
Dimensions With Stand (W x D x H)	1,080 x 750 x 1,060 mm	1,385 x 750 x 1,070 mm	1,385 x 966 x 1,070 mm			
Weight With Stand	64 kg	76 kg	89 kg			
What's In The Box	Printer, Printer Stand, Initial Ink Cartridge, AC Power Cable, Setup Guide, Software CD-Rom, Maintenance Box					


*2 Addressable.

*3 HP-GL/2 and HP RTL are trademarks of Hewlett-Packard Company

Information correct at time of printing Printed June 2021

Dimensions and Weight


SureColor SC-T3435 Weight: 64kg (without ink cartridges)



SureColor SC-T5435 Weight: 76kg (without ink cartridges)

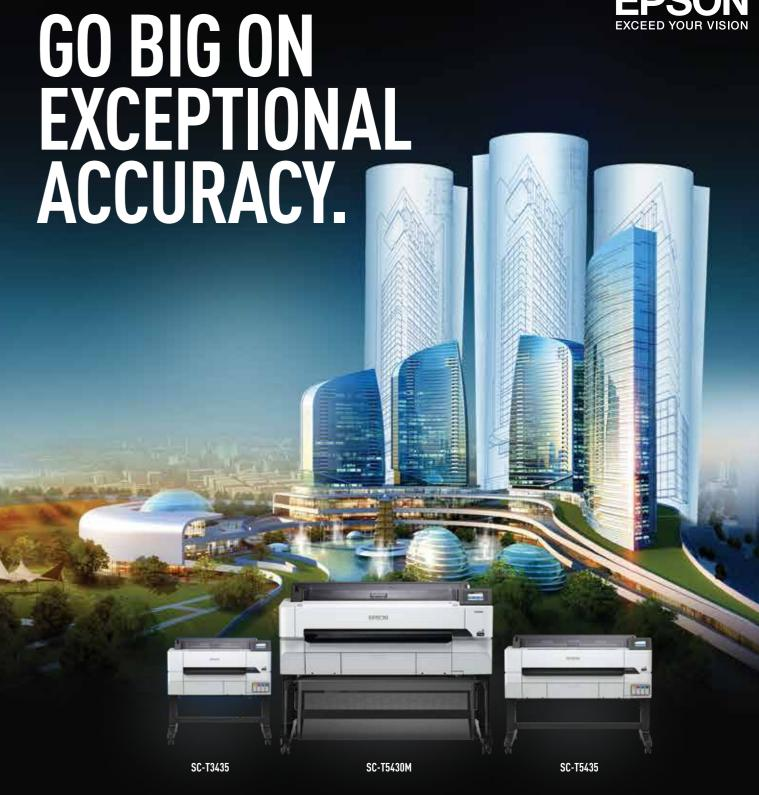


SureColor SC-T5430M



2021 Epson Singapore Pte Ltd. All Rights Reserved





Take your plans to a bigger scale with the Epson T-Series technical printers.

The T-Series printers enhances your ideas by showcasing them in a big way with stand-out performance, impeccable precision, and exceptional engineering. Devised for precision and reliability, the printer comes with the PrecisionCore printheads and UltraChrome XD2 ink, now with bigger ink capacity*, to help businesses go big on their plans. GO BIG on the details and find out more from our printing experts.



IT'S IN THE DETAILS.



Impeccable Print Quality Ability to print A1 printouts in up to 22 seconds Compact and User-Friendly Design Sleek and minimally designed, catering to tight spaces.

Trusted Productivity Print from anywhere in the office via your smart devices with the built-in Wi-Fi.

*For SC-T3435 and SC-T5435 only.

with accurate and sharp lines.

SURECOLOR™ SC-T3435/T5435/T5430M

For precision right down to the finest details, the SureColor T-series printers helps you achieve exceptional results. With the breakthrough PrecisionCore printheads and the next-generation UltraChrome XD2 pigment ink, deliver durable, vibrant prints with crisp line accuracy at an outstanding speed. Impress with prints that are consistently fast, precise and reliable.



Outstanding Quality

With an improved formulation that works especially

tracing paper, the UltraChrome XD2 uses pigment ink

for CMYK to provide quality, and to deliver accurate and sharp line printing that is suitable for vector

images or luster data. The all-pigment UltraChrome

resistant, allowing it to better withstand harsh

weather conditions compared to dye-inks.

XD2 ink achieves less bleed through and is also water

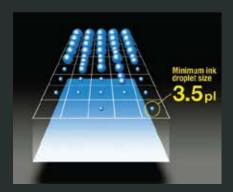
Pigment

well with plain paper and special media such as

PrecisionCore Printhead Technology

Equipped with the next-generation PrecisionCore printhead technology that prolongs printhead longevity, the T-series delivers impeccable print speed, quality and reliability. Achieve remarkable print speeds that will print A1 printouts in 22 seconds* – the fastest in speed among all Epson T-Series printers.

With Nozzle Verification Technology, monitor nozzle health and enjoy smooth printing without interruptions, automatically adjusting print quality, even during printing.



The PrecisionCore technology, as well as Variable Size Dot Technology, allow the ink droplets to be controlled to the finesse of 3.5 picolitres, ensuring precision in every print.

*Print speed is based on the SC-T5435 and SC-T5430M.

Compact, User-Friendly Design

Small Footprint

Sleek and minimally designed, the T-series has a comfortable size that fits into tight work spaces effortlessly. At just 1080 x 750 x 1060mm, the SC-T3435 has a small footprint.

User Convenience In Mind

Designed with the user in mind, the printer will hold on to print jobs until it is ready for collection, to prevent it from dropping to the ground.



User-friendly Features*

well as to operate the printers.

The printer enables easy handling by a single user. With the scanner being easily opened, it becomes hassle-free for maintenance, or to clear out jams.

*For SC-T5430M only.

Control At Your Fingertips

A 4.3 inch touch panel on the T-series gives you the convenience of an easy setup and a PC-less operation that just makes things extra efficient.

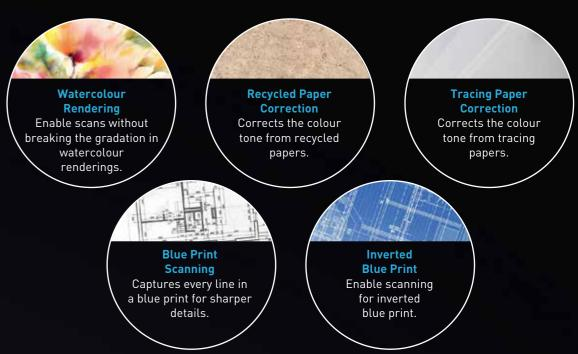


Advanced Scanning Capabilities*

RGB Filters With Dual LEDs

In-built with RGB Filters and dual LEDs, the CIS Scanner on the SC-T5430M scans documents with greater clarity. Highlighter colours are clearly reflected, while wrinkle shadows are muted.


Supports Various Scan Modes

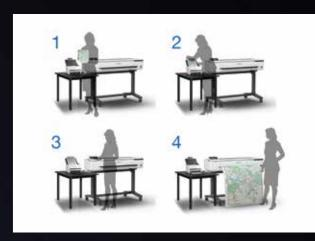


Enlarge Your Documents Seamlessly

Scan and enlarge your printouts in just four easy steps without needing to connect to a computer. The SC-T5430M has an integrated large format scanner that can accommodate large originals for conversion to digital or hard copies.

Using compatible Epson business inkjet multifunction printers or business scanners* for the SC-T3435 and SC-T5435, you can seamlessly enlarge documents at the touch of a button directly from the T-Series printers without the need of a computer.





*Refer to spec sheet.